## Educator Effectiveness Metrics in SchoolView Data Center



# Accessing the Public Educator Effectiveness Metrics in SchoolView Data Center

The 2017-18 Educator Effectiveness (EE) Metrics for teachers in the <u>50 districts and BOCES</u> that participated in the most recent <u>pilot of revisions to the teacher evaluation system</u> and all subsequent years of teacher metrics are available in EducatorView. Beginning in 2020-21, the EE Metrics for principals are available in EducatorView. The 2017-18 metrics for teachers in the non-pilot districts and BOCES and the 2017-18 and 2018-19 metrics for all principals are available in SchoolView Data Center. All prior year data, which are based on the former standards, elements, and state model scoring system, are in SchoolView Data Center.

- 1. Visit Data Center (http://www.cde.state.co.us/schoolview)
- 2. Click on Data Center, which will link to the School View Data Center homepage.



3. Click on the **Staff** tab.

Both **Teachers** and **Principals** tabs have information for **Effectiveness** and **Gap Analysis**. All tabs will have a full description of the metric on the left side under

SchoolView   Data &	Accountability	Programs & Supports			Teaching & Learning	
	SCHO	DOLVIE		Data	Center	COLC DEPARTMENT of EDU
Sta de: Col Fe	ntability Perform	ance Students	Staff	Finance	Courses Hea	alth
Effectiveness Gap			Effecti	veness Ratings	Quality Standards	Alignment
P ally Identifia	formation (PII): Three	suppression rules	10		fectiveness Ratii	ngs (State)

**Overview**. There may also be additional resources under **Related Links** (including a link to the text for the Teacher and Principal Quality Standards).

#### Data Center Educator Effectiveness Metrics Reporting

As required by statute and State Board of Education Rules, CDE will report to the public four Educator Effectiveness Metrics for teachers and principals:

- Effectiveness ratings
- Quality standards
- Alignment
- Gap Analysis

To prevent individual teachers or principals from being identified in the Educator Effectiveness Metrics, the department has applied two data suppression rules:

- Asterisks will appear if fewer than five teachers are represented in a group
- Asterisks will be displayed if 100 percent of teachers or principals fall into a single category

SchoolView Data Center contains metrics for the three years prior to revisions to the state evaluation system. For teachers, the metrics displayed in SchoolView Data Center are for 2015-16, 2016-17 and 2017-18; the 2017-18 teacher metrics are only included for the districts and BOCES that did not participate in the pilot of the evaluation system revisions. For principals, the metrics in SchoolView Data Center are for 2016-17, 2017-18 and 2018-19.



#### 4. The Effectiveness tab includes data for Effectiveness Ratings, Quality Standards, and Alignment metrics.

Each metric will display the information in a **graph** and also provide detailed information in a **table**. Placing the cursor over a bar in the graph will also display the percentage data.



- 5. Educator Effectiveness Metrics include four metrics for groups of teachers and four metrics for groups of principals:
  - a. The Effectiveness Ratings tab shows the overall teacher or principal effectiveness ratings at the state level.



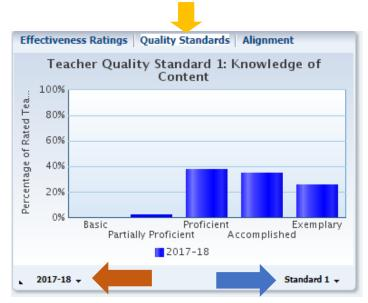
Examine distributions for novice (first, second and third year) and experienced (four or more years) teachers and principals by selecting the subgroup in the **bottom left "All Teachers" or "All Principals" dropdown**. The dropdown options include:

- All Teachers/Principals
- Novice Only
- Novice vs. Experienced

Please note: these distributions are available for Only Rated Teachers/Principals. Educators without ratings are not included in this metric.



b. The Quality Standards tab shows six standards for teachers and seven for principals. For example, the metric looks at how well teachers know the content, whether they establish good learning environments and how much academic growth their students achieve. Principals also will be rated on their leadership capabilities.



View the data for each Quality Standard by using the dropdown in the bottom right corner.

For **teachers**, there are six standards:

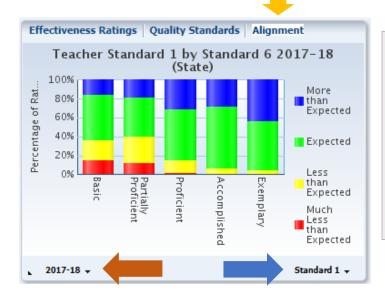
- Standard 1: Knowledge of Content
- Standard 2: Establish Environment
- Standard 3: Facilitate Learning
- Standard 4: Reflect on Practice
- Standard 5: Demonstrate Leadership
- Standard 6: Student Growth

For **principals**, there are seven standards:

- Standard 1: Strategic Leadership
- Standard 2: Instructional Leadership
- Standard 3: Culture
- Standard 4: Human Resources Leadership
- Standard 5: Management Leadership
- Standard 6: External Development
- Standard 7: Student Growth

View the data for the three most recent years of available data using the dropdown in the bottom left corner.

c. The Alignment tab shows the correlation between how educators are performing on their professional practice (Standards 1-5 for teachers; Standards 1-6 for principals) and student growth (Standard 6 for teachers; Standard 7 for principals) on statewide assessments and other measures.

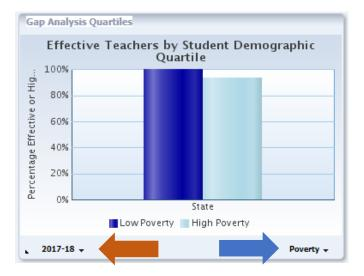


View the alignment between Measures of Student Learning (Standard 6 for teachers; Standard 7 for principals) and each professional practice Quality Standard by using the dropdown in the bottom right corner.

View the data for the three most recent years of available data using the dropdown in the bottom left corner.



d. The Gap Analysis tab shows number of effective (or higher) teachers and principals who serve where there are particularly low or particularly high proportions of specific student demographic groups.

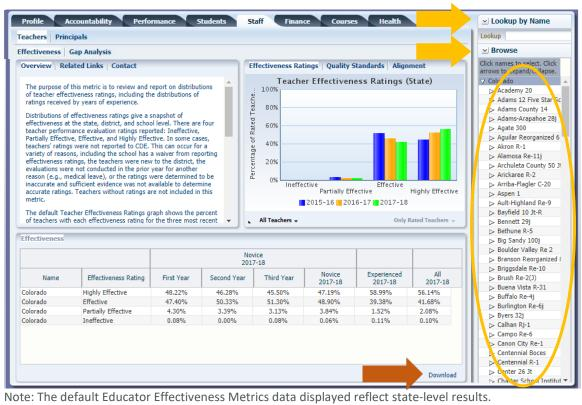


View the data using the dropdown in the bottom right corner for each of the following demographic groups:

- Poverty (indicated by student eligibility for free or reduced-price lunch)
- Minority (defined as all except white, non-Hispanic)
- ELL (English Language Learners)

View the data for the three most recent years of available data using the dropdown in the bottom left corner.

6. The Lookup by Name and Browse options on the right-hand side can narrow down the data to the district and school level. Use the Lookup by Name option to find a specific district or school, for the Browse option click on names to select a specific district or school and click on the arrows to expand/collapse the options. To return to state-level data click on "Colorado". The Download option is also available to download the data from the table into a spreadsheet.



### WHERE CAN I LEARN MORE?

Access to the Educator Effectiveness Metrics: http://www.cde.state.co.us/educatoreffectiveness/eemetrics To view all EE fact sheets, visit: http://www.cde.state.co.us/educatoreffectiveness/factsheets For questions about the metrics, contact Educator Effectiveness staff at Educator\_Effectiveness@cde.state.co.us.